Domestic government bonds

Bond Market Insight

Interest shifts to shorter instruments

Comment on government bond placement

After banks actively purchased 1.5-year bills that were allowed to be included in obligatory reserves, yesterday, demand was focused on six-month paper, which brought 71% of all budget proceeds from yesterday's auction.

Table 1. Details of domestic government bonds placed at the auction (UAHbn)

| ISIN | Coupon rate (%) | Pay- ment freq ¹ | Maturity | Qty of bonds sold | Price (UAH) | Pro- ceeds ² (UAHm) | Volume² (UAHm) | YTM ³ (%) | Out- standing (m) ⁴ |
|--------------|--------------------|-----------------------------------|-----------|-------------------------|----------------|--------------------------------------|-------------------|-------------------------|--------------------------------------|
| UA4000226195 | 0.00 | @Mty | 5-Jul-23 | 4,164,008 | 941.78 | 3,921.59 | 4,164.01 | 13.43 | 10,386.74 |
| UA4000224380 | 12.94 | SA | 14-Feb-24 | 135,972 | 1,002.23 | 136.28 | 135.97 | 19.41 | 7,427.47 |
| UA4000226450 | 16.00 | SA | 13-Mar-24 | 1,443,320 | 1,024.79 | 1,479.11 | 1,443.32 | 19.96 | 3,419.01 |
| UA4000222152 | 12.70 | SA | 30-0ct-24 | 6,495 | 927.43 | 6.02 | 6.50 | 20.51 | 15,858.73 |
| Total UAH | | | | 5,749,795 | | 5,543.00 | 5,749.80 | | 37,091.95 |

Note: [1] payment frequency abbreviations: M - monthly, Qtly - quarterly, SA - semi-annually, @Mty - at maturity date; [2] proceeds and volumes for the USD-denominated bonds are calculated based on the previous day's exchange rate 36.75/USD, 39.53/EUR; [3] yields on coupon-bearing bonds are effective yields to maturity. Sources: Ministry of Finance of Ukraine, Bloomberg, ICU.

Obviously, for the Ministry, UAH20bn was optimal for the total amount of the first "reserve" issue. Therefore, after successfully reaching this volume, these bonds were not offered yesterday and are unlikely to be offered to the market in the future. Despite last week's great demand and the possibility of attracting a large amount of funds to the budget, the MoF is not likely to change its position.

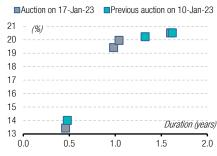
Instead, the MoF offered the usual government bonds: two issues of military bills and two issues of ordinary (non-military) government securities. Military bills received the greatest demand. There were 29 bids to purchase the issue with maturity in July this year for UAH4.2bn, and for paper due to in March next year, there were 13 bids for UAH1.4bn. The demand for ordinary instruments was insignificant.

Probably, because the Ministry of Finance satisfied most of last week's bids for the "reserve" paper only partially, some of the participants decided to play it safe. They submitted large bids with a rate of 75bp lower than last week. But yesterday, there was no cap, so the Ministry of Finance fully met all demand. As a result, the weighted average rate decreased by 57bp to 13.43%, which could be an unpleasant surprise for participants with non-competitive bids (satisfied at the level of the weighted average rate), as non-competitive demand was almost 20%.

The rate for 14-month military paper continued to fluctuate. At the end of 2022, it was reduced to 18.5%, but yesterday, the Ministry of Finance agreed to return it to 19%, probably because the competitive demand was mainly with rates of 19%.

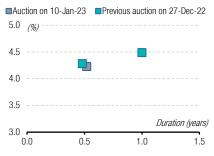
WEDNESDAY, 18 JANUARY 2023

UAH-denominated domestic gov't bonds: yield curve in past two auctions



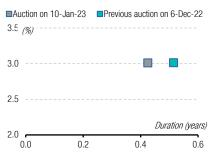
Source: Ministry of Finance of Ukraine, ICU.

USD-denominated domestic gov't bonds: yield curve in past two auctions



Source: Ministry of Finance of Ukraine, ICU.

EUR-denominated domestic gov't bonds: yield curve in past two auctions



Source: Ministry of Finance of Ukraine, ICU.



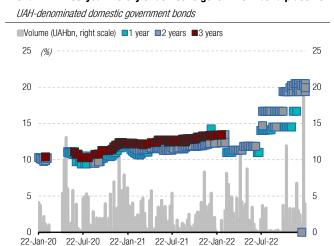
The terms of ordinary bonds did not change, although a bid for UAH100m for 12-month government paper was rejected because it required an immediate rate increase by 650bp up to 25%.

In general, the Ministry of Finance raised enough funds for the rollover of January repayments last week, so there was no special need to raise funds for this purpose yesterday. However, the budget always needs liquidity, and thanks to high demand, new borrowings will allow the MoF to meet the financing needs of current expenses, albeit using short-term government securities. That is why we see some flexibility on the issuer side along with a strategy, such as not raising rates significantly for a small volume of funds because they will not solve the needs of the budget.

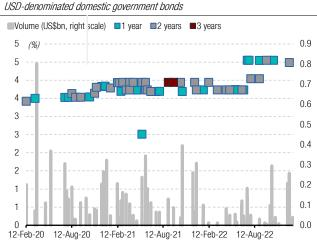


Appendix: Yields-to-maturity, repayments

Chart 1. Three-year history of domestic government bond placements at primary market: proceeds (in billions) and yields-to-maturity (%)

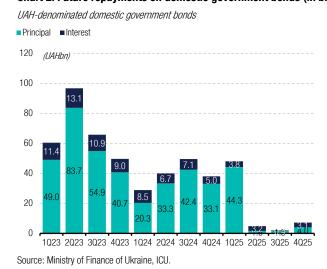


Source: Ministry of Finance of Ukraine, ICU.



Source: Ministry of Finance of Ukraine. ICU.

Chart 2. Future repayments on domestic government bonds (in billions of currency)



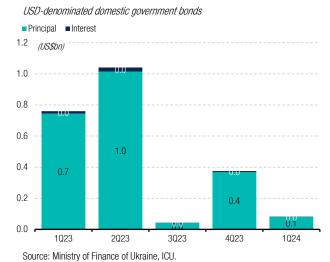
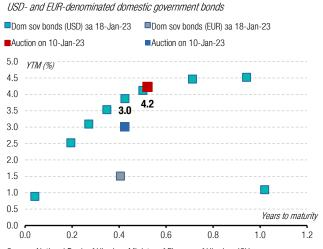


Chart 3. Fair value of domestic government bonds as calculated by NBU versus placements via primary market auctions

Source: National Bank of Ukraine, Ministry of Finance of Ukraine, ICU.



Source: National Bank of Ukraine, Ministry of Finance of Ukraine, ICU.



This page is intentionally left blank.



11th floor, LEONARDO Business Centre 19-21 Bogdan Khmelnytsky Street Kyiv, 01030 Ukraine

Phone/Fax +38 044 3777040

WEB www.icu.ua







RESEARCH

Vitaliy Vavryshchuk Head of macro research vitaliy.vavryshchuk@icu.ua

Taras Kotovych 🔰 Senior financial analyst (Sovereign debt) taras.kotovych@icu.ua

Dmitriy Dyachenko, CFA Financial analyst dmitriy.dyachenko@icu.ua Alexander Martynenko Head of corporate research alexander.martynenko@icu.ua

Mykhaylo Demkiv 🔰 Financial analyst (Banks) mykhaylo.demkiv@icu.ua

Investment Capital Ukraine LLC is regulated by Securities and Stock Market State Commission of Ukraine (license numbers: dealer activity AE 263019, broker activity AE 263018, underwriting activity AE 263020 dated 11 April 2013).

DISCLAIMER

This research publication has been prepared by Investment Capital Ukraine LLC solely for information purposes for its clients. It does not constitute an investment advice or an offer or solicitation for the purchase of sale of any financial instrument. While reasonable care has been taken to ensure that the information contained herein is not untrue or misleading at the time of publication, Investment Capital Ukraine makes no representation that it is accurate or complete. The information contained herein is subject to change without notice. Copyright and database rights protection exists in this report and it may not be reproduced, distributed or published by any person for any purpose without the prior express consent of Investment Capital Ukraine LLC. All rights are reserved. Any investments referred to herein may involve significant risk, are not necessarily available in all jurisdictions, may be illiquid and may not be suitable for all investors. The value of, or income from, any

investments referred to herein may fluctuate and/or be affected by changes in exchange rates. Past performance is not indicative of future results. Investors should make their own investigations and investment decisions without relying on this report. Only investors with sufficient knowledge and experience in financial matters to evaluate the merits and risks should consider an investment in any issuer or market discussed herein and other persons should not take any action on the basis of this report.

Additional information is available upon request.

