

Ukraine	Do
Focus	Ma

Bond Market Insight Rates no longer declining

Comment on government bond placement

The end of the 1H20 brought a sharp fall in banking-sector liquidity caused low activity at yesterday's primary auction with a little movement in interest rates.

By the end of last week, banking-sector liquidity fell to UAH150bn, a quarter less than two weeks before. It is not surprising that in general, demand at the primary auction decreased more than threefold to UAH 2.5 billion. Auction participants were not in a hurry to reduce rates in their bids, nor were they interested in all maturities offered.

Table 1. Details of domestic government bonds placed at the auction (UAHbn)

ISIN	Coupon rate (%)	Pay- ment freq ¹	Maturity	Qty of bonds sold	Price (UAH)	Pro- ceeds² (UAHm)	Volume² (UAHm)	ҮТМ ³ (%)	Out- standing (m) ⁴
UA4000202469	17.25	SA	30-Sep-20	500,000	1,067.11	533.56	500.00	7.39	7,940.99
UA4000209225	0.00	@Mty	25-Nov-20	500,000	969.77	484.89	500.00	7.74	10,414.82
UA4000209886	10.57	SA	23-Feb-22	239,300	1,038.95	248.62	239.30	10.69	2,008.69
UA4000207682	9.84	SA	15-Feb-23	5,000	1,021.52	5.11	5.00	10.78	1,277.16
Total UAH				1,244,300		1,272.17	1,244.30		21,641.67

Note: [1] payment frequency abbreviations: M - monthly, Qtly - quarterly, SA - semi-annually, @Mty - at maturity date; [2] proceeds and volumes for the USD-denominated bonds are calculated based on the previous day's exchange rate 26.73/USD, 30.23/EUR; [3] yields on coupon-bearing bonds are effective yields to maturity. Sources: Ministry of Finance of Ukraine, Bloomberg, ICU.

Demand was greater than the offering for the two shortest bills, as usual, but all rates in bids were at the same level as the cut-off rate a week ago. For the three-month bills, rates remained unchanged, while for the five-month bills, the weighted-average rate rose 3bp and the cut-off rate remained unchanged.

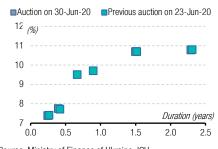
However, bills with maturities next year did not attract much interest. The nine-month bills did not receive any bids. There was demand for the12-month bills, but only at the 10% rate, which is 30bp above the last week's cut-off rate.

Only bills with maturities of more than one year saw a decline in the cut-off rate with unchanged weighted-average rates. Two-year paper saw a decrease in the cut-off rate by 10bp to 10.4% while weighted-average rate remained at 10.39%. The three-year instrument did not receive any competitive bids, and the Ministry accepted non-competitive demand at 10.47%, the level of last week's weighted-average rate, which actually remained unchanged, although the cut-off rate was down 13bp.

It is likely that for some market players, last week's dividend payments by Naftogaz to state budget was a surprise, and they had to change their plans to purchase bills immediately. This could be the reason why some bills did not see demand at all or

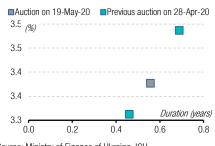
WEDNESDAY, 1 JULY 2020

UAH-denominated domestic gov't bonds: yield curve in past two auctions



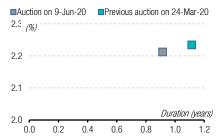
Source: Ministry of Finance of Ukraine, ICU.

USD-denominated domestic gov't bonds: yield curve in past two auctions



Source: Ministry of Finance of Ukraine, ICU.

EUR-denominated domestic gov't bonds: yield curve in past two auctions



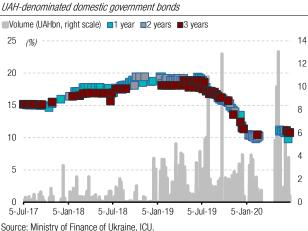
Source: Ministry of Finance of Ukraine, ICU.

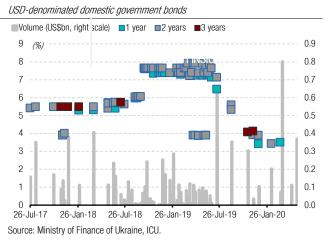
received few bids.

As a result, rates did not decline, although it is possible they will again next week. Next Wednesday, the MoF has to repay about UAH7bn of local-currency debt and part of these funds can be subject to new purchases in addition to new demand. We may see an increase in competition next week, but likely for longer maturities. For the shortest bills, we can see steady interest rates.

Appendix: Yields-to-maturity, repayments

Chart 1. Three-year history of domestic government bond placements at primary market: proceeds (in billions) and yields-to-maturity (%)



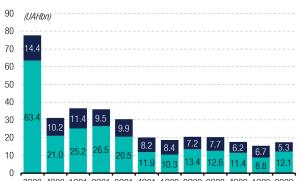


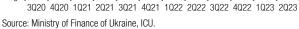
Source: Ministry of Finance of Ukraine, ICU.

Chart 2. Future repayments on domestic government bonds (in billions of currency)

UAH-denominated domestic government bonds

Principal Interest





USD-denominated domestic government bonds

Principal Interest

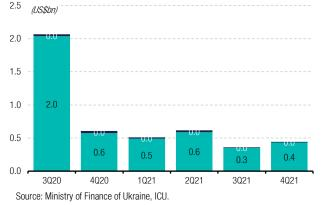
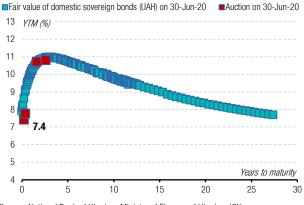


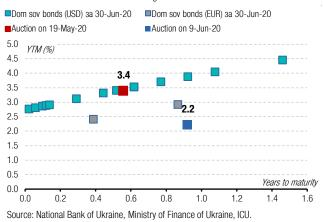
Chart 3. Fair value of domestic government bonds as calculated by NBU versus placements via primary market auctions

UAH-denominated domestic government bonds



Source: National Bank of Ukraine, Ministry of Finance of Ukraine, ICU.

USD- and EUR-denominated domestic government bonds





This page is intentionally left blank.



11th floor, LEONARDO Business Centre 19-21 Bogdan Khmelnytsky Street Kyiv, 01030 Ukraine Phone/Fax +38 044 3777040 WEB www.icu.ua

RESEARCH

Sergiy Nikolaychuk Head of macro research sergiy.nikolaychuk@icu.ua

Taras Kotovych Senior financial analyst (Sovereign debt) taras.kotovych@icu.ua

Dmitriy Dyachenko Junior financial analyst dmitriy.dyachenko@icu.ua Alexander Martynenko Head of corporate research alexander.martynenko@icu.ua

Mykhaylo Demkiv Financial analyst (Banks) mykhaylo.demkiv@icu.ua

Investment Capital Ukraine LLC is regulated by Securities and Stock Market State Commission of Ukraine (license numbers: dealer activity AE 263019, broker activity AE 263018, underwriting activity AE 263020 dated 11 April 2013).

DISCLAIMER

This research publication has been prepared by Investment Capital Ukraine LLC solely for information purposes for its clients. It does not constitute an investment advice or an offer or solicitation for the purchase of sale of any financial instrument. While reasonable care has been taken to ensure that the information contained herein is not untrue or misleading at the time of publication, Investment Capital Ukraine makes no representation that it is accurate or complete. The information contained herein is subject to change without notice. Copyright and database rights protection exists in this report and it may not be reproduced, distributed or published by any person for any purpose without the prior express consent of Investment Capital Ukraine LLC. All rights are reserved. Any investments referred to herein may involve significant risk, are not necessarily available in all jurisdictions, may be illiquid and may not be suitable for all investors. The value of, or income from, any

investments referred to herein may fluctuate and/or be affected by changes in exchange rates. Past performance is not indicative of future results. Investors should make their own investigations and investment decisions without relying on this report. Only investors with sufficient knowledge and experience in financial matters to evaluate the merits and risks should consider an investment in any issuer or market discussed herein and other persons should not take any action on the basis of this report.



Additional information is available upon request.